

Executive Summary

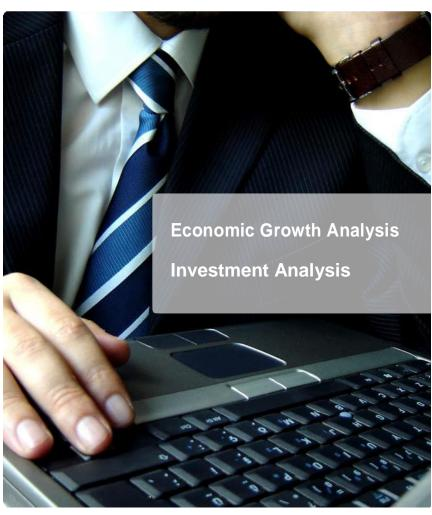
The Economic Contribution of

Western Nebraska Community College

State of Nebraska

M. Henry Robison and Kjell A. Christophersen





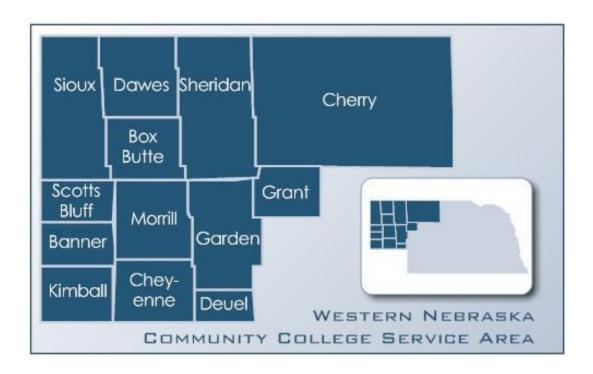


Socioeconomic Impact (SEIM) Study

Study Highlights

- Students enjoy an attractive 23% annual return on their investment of time and money.
- For every \$1 students invest in WNCC, they receive a cumulative **\$7.40** in higher future income over the course of their working careers.
- Taxpayers see a return of 6% on their annual investments in WNCC.
- The State of Nebraska benefits from improved health and reduced welfare, unemployment, and crime, saving the public around \$716,500 per year each year that students are in the workforce.
- The accumulated credits of past and present WNCC instruction translated to \$84.8 million in added income in FY2006-07 due to the higher earnings of students and the increased output of businesses.

WNCC Service Area Map



Executive Summary

Introduction

How do the WNCC Service Area economy and the State of Nebraska benefit from the presence of Western Nebraska Community College (WNCC)?

In this study, EMSI applies a comprehensive model designed to quantify the economic benefits of community and technical colleges, and translates these into common sense benefit/cost and investment terms. The study includes two major analyses:

1. **Economic Growth Analysis:** Measures added income in the service area due to college operations, student spending, and the accumulated skills of past and present students still in the workforce.

2 **Investment Analysis:** Treats education funding as an investment, calculating all measurable returns and comparing them to costs, from the perspectives of students, taxpayers, and society as a whole.

The economic impact model has been field-tested to generate more than 800 studies for community and technical colleges in the United States, Canada, and the United Kingdom.

The Results

For an in-depth discussion of the results, the reader is encouraged to consult the Main Report, "The Economic Contribution of Western Nebraska Community College."

Economic Growth Analysis

The WNCC Service Area comprises twelve whole counties and the western portion of Cherry County in Western Nebraska. WNCC affects the local economy in three ways: (1) through its local purchases, including wages paid to faculty and staff; (2) through the spending of students who come from outside the service area; and (3) through the increase in the skill base of the local workforce. These effects break down as follows:

WNCC Operations Spending

WNCC creates income through the earnings of its faculty and staff, as well as through its own operating and capital expenditures. Adjusting for taxes and other monies withdrawn from the local economy in support of WNCC, it is estimated that the WNCC Service Area received a net of \$11.9 million in added labor and non-labor income in FY 2006-07 due to WNCC operations.

Student Spending

Approximately 9% of the WNCC student population either commuted or relocated to the WNCC Service Area to attend college. Out-of-area students spent money to buy books and supplies, while those who moved to the area rented apartments, purchased food, paid for transportation, attended sports and cultural events, and so on. These expenditures created revenue for local businesses. It is estimated that the spending of WNCC's outof-area students generated around \$4.1 million in added income in FY 2006-07.

Economic Growth Results at a Glance

Added income

College Operations Effect \$11,907,100 **Student Spending Effect** \$4,104,200 **Past Student Productivity Effect** \$84,843,400

Source: See the Main Report.

Total Added Income Due to WNCC



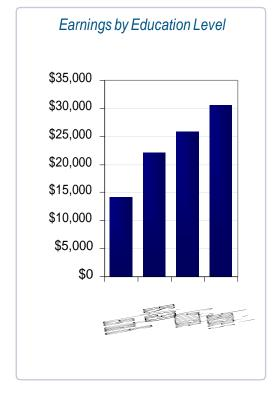
Past Student Productivity

Each year students leave WNCC and join or rejoin the local workforce. Based on historical enrollment at WNCC over the past thirty-year period, it is estimated that there were 489,200 accumulated credits of past and present WNCC instruction in the service area workforce in FY 2006-07. These skills translated to higher earnings for students and increased output for businesses. The added income attributable to the accumulation of WNCC credits was approximately \$84.8 million in FY 2006-07.

Investment Analysis

Student Perspective

Benefits of higher education are most obvious from the student perspective: students sacrifice current earnings (as well as money to pay for tuition) in return for a lifetime of higher income. For every credit completed, WNCC students earn, on average, \$137 more per year each year they are in the workforce. Compared to someone with a high school diploma, Associate Degree graduates will see an increase in income of around \$323,000 over the course of a working lifetime. Aggregate higher income for the 2006-07 student population amounts to approximately \$7.2 million per year for each year students remain in the workforce.



From an investment standpoint, WNCC students enjoy a 23% rate of return on their investments of time and money. This compares favorably with returns on other investments, e.g., long-term return on stocks and bonds. The corresponding benefit/ cost ratio is 7.4, i.e., for every \$1 students invest in WNCC education, they receive a cumulative of \$7.40 in higher future income over their working careers. This is a real return that accounts for any

discounting that occurs during the entire period. The payback period is 6 years.

Social Perspective

From the perspective of society as a whole, the benefits of education accrue to different publics. whether students, homeowners, businesses, or taxpayers. For example, students benefit from higher earnings, while the public at large enjoys benefits associated with an expanded economic base. In addition, the public benefits from a variety of external social savings due to reduced substance abuse, lower welfare and unemployment, and reduced crime.

In terms of added income, students expand the economic base of the state economy through their added skills, which serve to make them and the businesses that employ them more productive. It is estimated that the activities of WNCC's 2006-07 student body will contribute a total of \$8.3 million in taxable income to the Nebraska economy each year (in the aggregate).

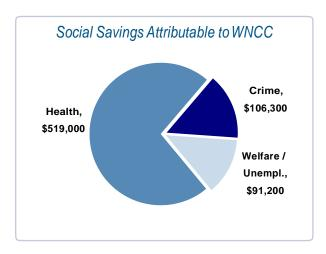
Persons with higher education are also less likely to smoke or abuse alcohol, draw welfare or unemployment benefits, or commit crimes. This translates into associated dollar savings (avoided costs) amounting to around \$14 per credit per year, counted as an indirect benefit of WNCC education. When aggregated across all exiting students, the State of Nebraska benefits from \$716,500 worth of avoided costs per year, each year that students are in the workforce. Social savings break down as follows.

Improved Health: Employers in the State of Nebraska see annual dollar savings of \$100,600 due to reduced worker absenteeism. The State also benefits from health-related savings of roughly \$310,900 and \$107,500 per year as a result of reduced tobacco and alcohol abuse. These savings include insurance premiums, co-payments, deductibles, and withholding for Medicare and Medicaid.

Reduced Crime: Incarceration drops with each

year of higher education. In the State of Nebraska, crime-related savings will amount to \$59,200 each year, including savings from reduced arrest, prosecution, jail, and reform costs. Reductions in victim costs (e.g., property damage, legal expenses, lost workdays, etc.) will result in savings of \$19,000 per year. Finally, the productivity of people who are employed rather than incarcerated adds \$28,100 of earnings per year to the economy.

Reduced Welfare/Unemployment: The number of fewer people claiming welfare or unemployment benefits will save the public approximately \$68,400 and \$22,800 per year, respectively.



These benefits accrue for years out into the future, as long as students remain in the workforce. The return on a year's worth of government funding in WNCC is obtained by projecting the associated educational benefits into the future, discounting them back to the present, and weighing them against the \$18.8 million state and local taxpayers spent during the analysis year to support the college.

Following this procedure, it is estimated that WNCC provides a benefit/cost ratio of 9.5, i.e., every dollar of state and local tax money invested in WNCC today returns a cumulative of \$9.50 over the students' working careers, in terms of added income and avoided social costs. This is a "real" return, meaning that results reflect current year dollars. The unadjusted, or "nominal," return would be significantly higher.

Taxpayer Perspective

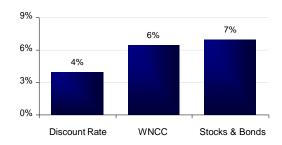
Under the tax payer perspective, only benefits that accrue to state and local government are counted, namely, increased tax collections and reduced government expenditures. For example, in place of increased income, the narrow perspective includes only the increased state and local tax receipts from those higher incomes. Similarly, in place of overall crime, welfare, unemployment and health savings, the narrow perspective includes only those that translate to actual reductions in state and local government expenditures.

Note here that government often undertakes activities wanted by the public, but which may be unprofitable in the marketplace. This means that positive economic returns are generally not expected from government investments. From the narrow taxpayer perspective, therefore, even a small positive return (a benefit/cost ratio equal to

or greater than 1, or a rate of return equal to or greater than the 4% discount rate used in this analysis) would be a favorable outcome. For WNCC, the narrow perspective results greatly exceed the minimum expectations.

The results indicate strong and positive returns: a rate of return of 6% and a benefit/cost ratio of 1.5 (every dollar of state or local tax money invested in WNCC today returns \$1.50).

Taxpayer Rate of Return



Investment Analysis at a Glance

Annual Benefits

Benefit Type	Annual Amount	
Higher Earnings		
Aggregate (2006-07 student population)	\$7,227,600	
Per credit hour equivalent (CHE)	\$137	
Per full-time equivalent (FTE) student	\$4,096	
Social Savings		
Aggregate (2006-07 student population)	\$716,500	
Per credit hour equivalent (CHE)	\$14	
Per full-time equivalent (FTE) student	\$406	

Investment Summary

Stakeholder	Rate of Return	Benefit/Cost	Payback (Years)
Students	23.4%	7.4	6.3
Social (Broad) Perspective	NA	9.5	NA
Taxpayer (Narrow) Perspective	6.4%	1.5	17.2

Source: See the Main Report.

Conclusion

The results of this study demonstrate that WNCC is a sound investment from multiple perspectives. The college enriches the lives of students and increases their lifetime incomes. It benefits taxpayers by generating increased tax revenues from an enlarged economy and reducing the demand for taxpayersupported social services. Finally, it contributes to the vitality of both the local and state economies.

About the Full Study

This short summary is one of nine documents that comprise the full impact study. The Main Report is intended for economists and college institutional researchers and lays out the detailed assumptions and analysis. Several fact sheets highlight the results from key perspectives: General Overview, Business Perspective, Social Perspective, Taxpayer Perspective, Broad vs. Narrow Taxpayer Perspective, and Student Perspective. Lastly, a PowerPoint presentation shows the main results in a brief, conferencefriendly format.

About EMSI

EMSI is a leading provider of socioeconomic impact and strategic planning tools to community and technical colleges in the United States and Canada. Visit us at www.economicmodeling.com for more information. To see full documentation of the study, please contact the college.



Socioeconomic Impact (SEIM) Study

What are the measurable benefits of higher education?

Is education a worthwhile public investment?

Can students increase their earning potential by taking college courses?

Who benefits more from higher education: students or the general public?

This report summarizes the results from "The Economic Contributions of Western Nebraska Community College" detailing the role that the college plays in promoting economic development, enhancing students' careers, and improving quality of life. Data sources include, but are not limited to, 2006-07 academic and financial reports from the college, industry and employment data from the U.S. Bureau of Labor Statistics, earnings and demographic data from the U.S. Census Bureau, and a variety of studies and surveys relating education to social behavior.

Contact Us:

EMSI 1187 Alturas Dr. Moscow, ID 83843 (866) 999-3674 www.economicmodeling.com



